
JZ863 Mini Power Wireless Module

User's Manual



SHEN JIZHUO TECHNOLOGY CO., LTD

Post Code: 518040

Website: http://www.jizhuo.com/page/cn/english.asp?type_id=1
EMAIL: jassie@jizhuo.com or agatha198522@yahoo.com.cn

MSN ID: <u>agatha198522@hotmail.com</u> skype ID: Jassie_Jizhuo

Before using the product, please read the user's manual carefully. Any question in technical, you can contact us. Tel: +86-755-81353151, 83304518.

About JZ863

JZ863, the mini power wireless module, is used as the wireless data transmission in short distance.

With the small size, weight and power consumption and good stability and reliability, it has the function of bidirectional data sign transmission, test and control.

It is used for Wireless meter reading, such as water meter, electric meter and gas meter, parking meter, intellective card, electronic weighing apparatus, meter for checking on work attendance, queue wireless meter, building control, shipping company control, alarm system, intelligent equipment, Automatic data collecting system; Industrial remote control and remote test building automation, safety and security, powerhouse equipment wireless monitor, entrance control system, etc.

If necessary, we can provide USB interface to make it easy to settle the question of Power Supply for Mini computer and PC users.

JZ863 Features:

1. Ultra low power transmission

Transmission power is 100mW, high receiving sensitivity: -110dbm

Size: 44mm*27mm*8mm.

2.Low power consumption

Receiving current<11mA, transmission current<100mA, sleeping current (the user need to ask for it when place an order) <10uA.

3. ISM frequency band, not requiring on application of frequency point

Carrier frequency of 428---433MHz, also capable of 868/915MHz.

4. High anti-interference and low BER (Bit error Rate)

Based on the FSK modulation mode, it adopts the efficient communication protocol. The actual bit error rate of $10-5 \sim 10-6$ can be achieved when channel bit error rate is 10-2.

5. Long transmission distance

Within the range of visibility, the reliable transmission distance is (BER=10-3/1200bps) > 500m when the antenna height is greater than 2m (BER=10-3/9600bps).

6. Transparent data transmission

Transparent data interface is offered to suit any standard or nonstandard user protocol. Any false data generated in the air can be filtrated automatically (What has been received is exactly what has been transmitted). The charge time for receiving and sending <10ms.

7. Multi-channel and speed

The JZ863 configuration provides 8 channels. to meet the multiple communication combination mode of the users. It has baud rate to be chosen such as 1200bps、2400bps、4800bps、9600bps、19200bps. The wireless transmission rate is direct ratio with baud rate of interface to meet user's equipment requirement. The RF baud rate is 1200bps、2400bps.

8. High speed wireless communication and Large data buffer

When the speed rate in the air is quicker than interface's, allowing to transmit unlimited length data at

one time, when the speed rate is slower or equal the interface's, allowing the transmission of 255 Bytes long data frames at one time for more flexible programming by users.

9. Intelligent data control and the user doesn't need to prepare excessive programs

Even for semi duplex communication, the user doesn't need to prepare excessive programs, only receiving/transmitting the data from the interface. JZ863 will automatically complete the other operations, such as transmission/receiving conversion in the air, control, etc.

10. High reliability, small and light

Single chip radio- frequency integrated circuit and single chip MCU are used for lessened peripheral circuits, high reliability, and low failure rate.

11. Watchdog monitor

Watchdog monitors the inner function, so that change the traditional product structure and improve the product reliability.

Application of JZ863

1. Dimension

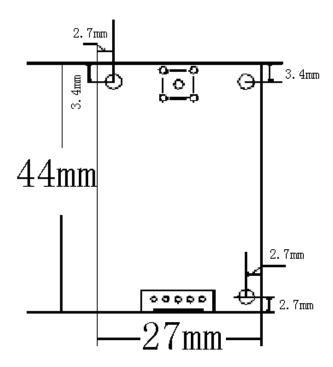
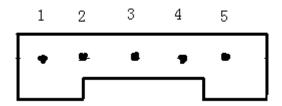


Fig1. JZ863 interface chart



Remarks: Jack space is 2.0 mm.

JZ863 interface definition:

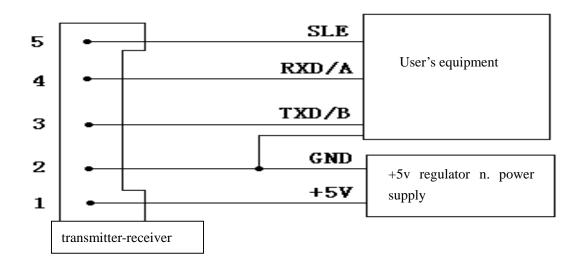
1) User's interface

JZ863 can supply one 5-pin connector (JP1), its definitions and the connection method are as follows:

Table 1: Definition of connecting pins and connection method

Item no	PIN	Description Level	User terminal	Remarks	
		Connected to the			
		terminal			
1	VCC	$+5 \pm 0.5 \text{V}$	$+5 \pm 0.5 \text{V}$	TTL 3V user's choose	
2	GND	Power	DGND/AGND		
		supply/Ground			
3	RXD/B(RS-485)	Serial data	TXD/B (RS-485)		
		receiving end			
4	TXD/A(RS-485)	Serial data	RXD/A(RS-485)		
		transmitting end			
5	SLE	Sleep control		High level to sleep,	
		(input) end		Low level awake	

Note: The Pin 5 of no-sleeping version is not be used, pin 5 must be hung.



Remarks:

To avoid the modules cannot communicate because the interface connecting reverse, please check and confirm that the voltage of 3 and 4 pin is existing by using multimeter. If there is one pin that has the voltage, another has not voltage, which means the interface is connected reversely, pls. Change the connection wires between pin 3 and 4.

2) Power supply

JZ863 uses DC power supply with voltage of +5V.

It can also share power supply with other equipment, however, the high quality power supply with desirable ripple factor should be selected.

In addition, the reliable grounding must be used if there is other device in the system equipment.

In case of failure to connect with the earth, it can form its own grounding ,but it must be absolutely separated from the municipal electric supply.

3) Sleeping function

JZ863 had sleeping and no-sleeping version.

The current of JZ863 in the sleeping state is 2Ua. Users must tell which version will be chosen before place the order in advance.

For sleeping version, users can open and close the sleeping function by themselves.

JZ863 with the sleeping function has two awakening way, one is hardware awakening way, another is interface awakening way(air awakening will be reserved).

Hardware awakening is achieved by the Pin 5 input to the high level and input low level to awake.

Interface awakening is achieved by users send designate protocol data by JZ863 interface to open or awake.

JZ863 with the function of sleeping is default in close state before leaving factory, so users must set by JZ863 software to set the awakening mode to hardware awakening or interface awakening. Users can also tell us to set in advance.

If users use JZ863 with the sleeping function, but hope not to apply the sleeping function, the users can set by JZ863 software to set for no-sleeping state or make JZ863 pin 5 to connect the ground in the mode of hardware awaken.

JZ863 parameters setting

JZ863 can supply three kinds of interface ,they are TTL\RS232\RS485, You must tell us which interface you need before place an order.

JZ863 main parameters: COM baud rate and verify, RF baud rate, Channel and frequency.

You can change these parameters by our RF Module software.

When RF baud rate is faster than COM baud rate, One frame Can transmit limitless data. When RF baud rate is not faster than COM baud rate, One frame Can transmit 255 bytes most. You can set the rate according your need.

TEL: +86-755-83304518

The general Power supply is 5V DC.

The communication of Two JZ863 must have the following conditions:

1. The same channels (i.e. frequency)

2. The same RF rates.

3. The Com baud rate and verify of the RF Module is the same with its equipment or PC.

Parameters default value:

Channel: 1

Interface speed rate: 9600BPS

Interface verify: none Speed rate in air: 9600BPS

Channel and frequency list

Ch No.	Frequency	Ch No.	Frequency	Ch No.	Frequency	Ch No.	Frequency
1	424.7000MHZ	13	424.8500MHZ	25	447.3000	37	447.4500
2	424.7125MHZ	14	424.8625MHZ	26	447.3125	38	447.4625
3	424.7250MHZ	15	424.8750MHZ	27	447.3250	39	447.4750
4	424.7375MHZ	16	4424.8875MHZ	28	447.3375	40	447.4875
5	424.7500	17	424.9000	29	447.3500	41	447.5000
6	424.7625	18	424.9125	30	447.3625	42	447.5125
7	424.7750	19	424.9250	31	447.3750	43	447.5250
8	424.7875	20	424.9375	32	447.3875	44	447.5375
9	424.8000	21	424.9500	33	447.4000	45	447.5500
10	424.8125	22	447.2625	34	447.4125	46	447.5625
11	424.8250	23	447.2750	35	447.4250		
12	424.8375	24	447.2875	36	447.4375		

Technical Specification OF JZ863

Modulation mode: FSK

Working frequency: 428---433MHZ

Transmission power: <100mW

Receiving sensitivity: -110dBm

Transmitting current: <100mA

Receiving current: <11mA

Sleeping current: <10uA

Channel speed rate: 1200/2400/4800/9600/19200Bit/s Users can choose from that. Interface speed rate: 1200/2400/4800/9600/19200Bit/s Users can choose from that.

Change time for receiving and sending: <10ms

Interface data format: 8E1/8N1/8O1

Power supply: 2.8--3.6V or 3.6--5.5V (TTL)DC, 5 ± 0.5 V (RS232/RS485),

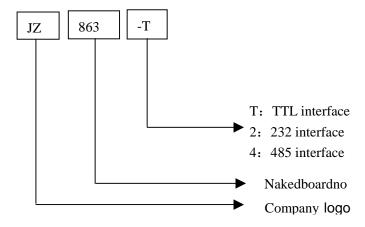
Working temperature: -20°C ~85°C

Working humidity: 10%~90% relative humidity without condensation

Dimension: 44mm*27mm*8mm (not include antenna)

Attachable Communication with Model: JZ862/JZ863/JZ864/ JZ866

Model and name



Optional Antenna:



Trouble and solve ways:

NO.	Trouble	Trouble causes and solve ways		
1	No shine of Indicator light	a Power Line badness touch .b Power is bad.c Power line meet in reverse, or diode of polarity protect is bad.		
2	No transmit or No receive a. Radio is badness touch with PC/terminal. b. Radio with TTL/RS232/RS485 not match terminal. c. RX frequency and TX frequency is not same.			
3	Bit error rate High	a antenna not match, or touch bad;b RF baud rate is not right.c Power supply ripple is too great.		
4	Indicator light twinkling	a Electromagnetism disturb in circumstance.b Same frequency disturb in the circumstance.		