JZ872 Low Power Wireless Module

User's Manual



SHEN JIZHUO TECHNOLOGY CO., LTD

TEL: +86-755-83304518 / 83308451/81353151 FAX: +86-755-83302824 Address: NO.813,212BLD,Tairan Tech Park, Futian District Shenzhen China

Post Code: 518040 Website: http://www. jizhuo.net

Email:sale@jizhuo.com

Before using the product, please carefully read the user's manual. Any question in technical, you can contact us. Tel: +86-755-81353151, 83563518.

About JZ872

JZ872, the Low power wireless module, is used as the wireless data transmission in short distance.

With the small size, weight and power consumption and good stability and reliability, it has the function of bi-directional data sign transmission, test and control.

It is used for Wireless meter reading, such as water meter, electric meter and gas meter, parking meter, intellective card, electronic weighing apparatus, meter for checking on work attendance, queue wireless meter, building control, shipping company control, alarm system, intelligent equipment, Automatic data collecting system; Industrial remote control and remote test building automation, safety and security, powerhouse equipment wireless monitor, entrance control system, etc.

It provide the USB power interface to be convenient for the mini computer and PC users if necessary.

JZ872 Feature

1.Ultra low power transmission

Transmission power: 500mW, high receiving sensitivity: -118dbm,

Size: 63mm*43mm*15mm

2. Low power consumption

Receiving current<60mA, transmission current<500mA, sleeping current<0.1mA.

3. Saving power model

JZ872 have three Saving power models: awaken from Hardware, awaken from COM Port, awaken from Air:

4.IO attemper function

JZ872 have 2 on-off input ports, 2 on-off output ports, user can control remotely terminal without developing;

5. ISM frequency band, not requiring on application of frequency point

Carrier frequency of 915MHz, also capable of 433/868MHz.

6. High anti-interference and low BER (Bit error Rate)

Based on the GFSK modulation mode, it adopts the efficient communication protocol. The actual bit error rate of $10-5 \sim 10-6$ can be achieved when channel bit error rate is 10^{-2}

7. Long transmission distance

Within the range of visibility, the reliable transmission distance is (BER=10-3/1200bps) >2500m, (BER=10-3/9600bps) >1500m when the antenna height is greater than 3m (BER=10-3/9600bps).

8. Transparent data transmission

Transparent data interface is offered to suit any standard or nonstandard user protocol. Any false data generated in the air can be filtrated automatically (What has been received is exactly what has been transmitted). The charge time for receiving and sending <10ms.ve 2 on-off input ports , 2 on-off output ports , user can control remotely terminal without developing;

9. Multi-channel and speed

The standard JZ872 configuration provides 8 channels. to meet the multiple communication combination mode of the users. It has baud rate to be chosen such as 1200bps, 2400bps, 4800bps, 9600bps, 19200bps,

38400bps. The wireless transmission rate is direct ratio with baud rate of interface to meet user's equipment requirement.

10. High speed wireless communication and Large data buffer

When the speed rate in the air is quicker than interface's, allowing to transmit unlimited length data at one time, when the speed rate is slower or equal the interface's, allowing the transmission of 255 Bytes long data frames at one time for more flexible programming by users.

11. Intelligent data control and the user doesn't need to prepare excessive programs

Even for semi duplex communication, the user doesn't need to prepare excessive programs, only receiving/transmitting the data from the interface. JZ872 will automatically complete the other operations, such as transmission/receiving conversion in the air, control, etc.

12. High reliability, small and light


Single chip radio- frequency integrated circuit and single chip MCU are used for lessened peripheral circuits, high reliability, and low failure rate.

13. Watchdog monitor


Watchdog monitors the inner function, so it can change the traditional product structure and improve the product reliability.

Application of JZ872

1.Appearance figure



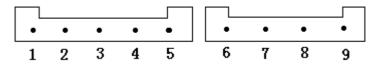
2. JZ872 interface definition



1) User's interface

JZ872 have one interface of TTL/RS232/RS485, user can choose one .

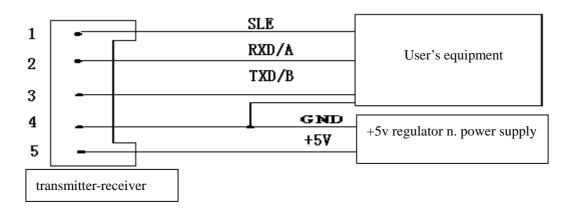
JZ872 standard interface: when the antenna upward, the plastic socket gap upward, from left to right,1-9 pin in turn, as follows:



(Remarks: Jack space between is 2.0 mm.)

Definition of connecting pins and connection method:

Item	PIN	Description Level	User terminal	Remarks
no		Connected to the terminal		
1	SLE	Sleep control (input) end		Low level to sleep,
				High level awake
2	TXD/ A	Serial data transmitting	RXD/ A (RS-485)	
	(RS-485)	end		
3	RXD/ B	Serial data receiving end	TXD/ B (RS-485)	
	(RS-485)			
4	GND	Power supply/Ground	DGND/AGND	
5	VCC	$+5 \pm 0.5$ V	$+5 \pm 0.5$ V	TTL 3V user's
				choose
6	I_2	NO. 2 on-off input	user terminal on-off	
			output	
7	I_1	NO. 1 on-off input	user terminal on-off	
			output	
8	O_2	NO. 2 on-off output	user terminal on-off input	
9	O_1	NO. 1 on-off output	user terminal on-off input	



Remarks:

To avoid to connect the interface reversely and can not communicate, please check and assure the voltage of 2 and 3 pin is existing by using multimeter. If there is one pin that has the voltage, another has not voltage, which means the interface is connected reversely, pls. Change the connection wires between pin 2 and 3

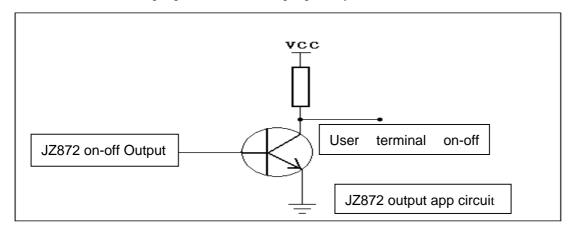
2) Power supply

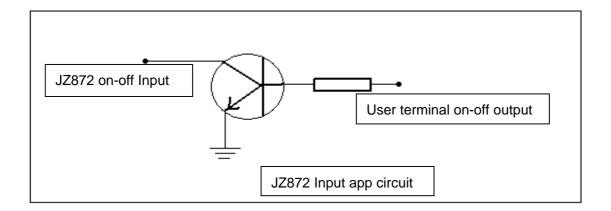
JZ872 uses DC power supply with voltage of +5V.

It can also share power with other equipment, however, the high quality power with desirable ripple factor should be selected. In addition, the reliable grounding must be used if there is other device in the system equipment. In case of failure to connect with the earth, it can form its own grounding ,but it must be absolutely separated from the municipal electric supply.

3) Application of IO control

JZ872 have 2 on-off input ports, 2 on-off output ports, you can use as follows:





3. Saving power model

JZ872 have three Power-Saving models: Awaken from Hardware, Awaken from COM Port, Awaken from Air. The model can be set by RF Module software. The user can choose Power-Saving model, the default model is "Awaken from Hardware".

1) Awaken from Hardware:

In this model, the current is under 100uA.

Sleeping status: when you input low level at NO. 5 pin, JZ872 can sleep, but it can not transmit and receive data.

Normal work status: when you input High level at NO. 5 pin, JZ873 turn into Normal work status, 10ms later, it can transmit and receive data.

Remarks: if you keep the NO. 5 pin untouched, then JZ872 is in Normal work status.

2) Awaken from COM Port:

When JZ872 in this model, the current is under 11mA.

When you input data with COM port, JZ872 turn into Normal work status after 10mS and can transmit the data.

When JZ872 not receive data in COM port in 20 seconds, JZ872 will turn into sleep status.

3) Awaken from Air:

In this model, the current is under 20mA.

When in this status, JZ872 works intermittently.

When JZ872 received data from air, JZ872 will turn into Normal work status after 10ms, It can receive data normally.

When JZ872 not receive data from air in 20 seconds, It will turn into sleep. So when you choose Awaken from Air, you can transmit some useless data firstly.

4、IO Attemper Function

JZ872 have two communication protocols: Full transparence protocol and ID protocol.

(**Remarks:** full transparence protocol is default protocol, if you need JZ872 with ID protocol, please tell us when you order)

1) full transparence protocol

In this mode, whatever protocol you use, JZ872 can send it to the other side, It can not change data format and data bits. JZ872 can be used for Reading meter, RTU and PLC with Address and so on..

2) ID protocol

When your terminal without Address or ID, you can use JZ872 with ID protocol, in this way you can differentiate the data from you terminal. The Main station you must use JZ872 with full transparence protocol, the appurtenant station you must use JZ872 with ID protocol. The JZ872 of the appurtenant station must set ID according Jizhuo RF module soft, you can resolve the data from user terminal transmit according to ID Protocol.

Remarks: when you use JZ872 with ID protocol, we provide 《communication protocol of JZ872》 and programme manual.

3) IO attemper function

You can use one JZ872 with full transparence protocol for the Main station, some JZ872 with ID protocol for the appurtenant stations, each JZ872 of the appurtenant station must set one unrepeatable ID. You can attempt the appurtenant station IO according to communication protocol of JZ872.

Remarks: when you use IO attemper function, we provide 《communication protocol of JZ872》 and programme manual.

JZ872 parameters setting

JZ872 have one interface of TTL, RS232, RS485, You should say clearly which interface you need when place an order.

JZ872 main parameters: COM baud rate and verify, RF baud rate, Channel and frequency.

You can change these parameters by our RF Module soft. When RF baud rate is faster than COM baud rate ,One frame Can transmit limitless data. When RF baud rate is not faster than COM baud rate ,One frame Can transmit 255 bytes most. You can set the rate according your need.

The general Power supply is 5V DC.

Two JZ872 communication must have condition as follow:

- 1. Their channels (i.e. frequency) is the same.
- 2. Their RF rates is the same.
- 3. RF Module Com baudrate and verify is comply with its equipment or PC.

Parameters default value:

Channel: 1

Interface speed rate: 9600BPS

Interface verify: none Speed rate in air: 9600BPS

Channel and frequency list

Channel	Frequency
1	912.2000MHZ
2	913.4288MHZ
3	913.7360MHZ
4	912.5072MHZ

5	916.6940MHZ
6	916. 2332MHZ
7	915.1580MHZ
8	915. 9260MHZ

Technical specification of JZ872

Modulation mode: GFSK

Working frequency: 915MHZ
Transmission power: 500mW
Receiving sensitivity: -118dBm
Transmitting current: <500mA
Receiving current: <60mA

Sleeping current: < 0.1mA

Channel speed rate: 1200/2400/4800/9600/19200/38400Bit/s,User can Choose one Interface speed rate: 1200/2400/4800/9600/19200/38400Bit/s ,User can Choose one

Change time for receiving and sending: <10ms

Interface data format: 8E1/8N1/8O1

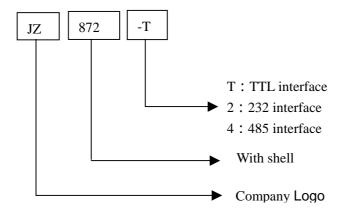
Power supply: 5 ± 0.5 V DC Working temperature: $-20 \sim 65$

Working humidity: 10% ~ 90% relative humidity without condensation

Dimension: 64mm*43mm*15mm

Attachable Communication with Model: JZ871/JZ872/JZ873/JZ878

Model and name



Optional Antenna:



Trouble and solve ways:

Item	Trouble	Trouble causes and solve ways	
1	No shine of Indicator light	a、 Power Line badness touch .b、 Power is bad.c、 Power line meet in reverse, or diode of polarity protect is bad.	
2	No transmitting or receiving a, Radio is badness touch with PC/terminal. b, Radio with TTL/RS232/RS485 not match terminal. c, RX frequency and TX frequency is not same.		
3	High Bit error rate	a、 antenna not match, or touch bad;b、 RF baud rate is not right.c、 Power supply ripple is too great.	
4	Indicator light twinkling	a、Electromagnetism disturb in circumstance.b、Same frequency disturb in the circumstance.	